

REPORT

Railway Strike

Survey of Canadians



DATE 2024-08-26

Methodology



Method

Online survey among respondents 18 years of age or older. (Canadian sample: n= 1,602).

Respondents had the option of completing the survey in English or in French and were

randomly recruited using LEO's online panel.



When

August 23 to August 25, 2024



Margin of error

For comparison purposes, a probability sample of this size yields a margin of error no greater than ±2.45%, (19 times out of 20) for the Canadian sample.



Weighting

Results were weighted according to age, gender, mother tongue, region, education and presence of children in the household in order to ensure a representative sample of the Canadian population.



Methodology



Significant differences

Data in bold **red** characters indicate a significantly lower proportion than that of other respondents. Conversely, data in bold **green** characters indicate a significantly higher proportion than that of other respondents.



Rounded data

The numbers presented have been rounded up. However, the numbers before rounding were used to calculate the sums presented and might therefore not correspond to the manual addition of these numbers.



Questions

Have questions about the data presented in this report? Please contact Andrew Enns, Executive Vice-President, Central Canada at the following e-mail addresses:

aenns@leger360.com

A more detailed methodology is presented in the Appendix.



Methodology

Leger is the polling firm that has presented the most accurate election survey data, on average, over the last ten years in Canada. During the last federal election in 2021, Leger was once again **the most accurate firm in the country**. This accuracy is attributed to the quality of the LEO panel and rigorous application of methodological rules by Leger's 600 employees, including 200 professionals in Leger's eight offices across Canada (Montreal, Toronto, Quebec City, Winnipeg, Calgary, Edmonton and Vancouver) and in the United States (New York).

Poll aggregator 338Canada.com gave Leger the highest rating among all polling firms in Canada for the accuracy of its studies. See https://338canada.com/pollster-ratings.htm

2021 CANADIAN FEDERAL ELECTION	(%	F	+NDP	B	PPC	
LEGER SURVEY Published in <i>Le Journal de Montréal</i> and The National Post/Postmedia September 18, 2021	33%	32%	19%	7%	6%	2%
OFFICIAL RESULTS 2021 Canadian Federal Election*	33.7%	32.6%	17.8%	7.7%	5.0%	2.3%





Key Highlights

From August 23 to 25, 2024, we surveyed Canadians about their opinion on the recent labour dispute involving the railway companies CN and CPK.

Some of the key highlights of our survey about the strike include...

- More than half of Canadians (53%) are familiar with the labour disruption involving Canada's two central national railways CN and CPKC.
- Three-quarters of Canadians (75%) are concerned about the negative economic and supply chain impact due to the main railways shutting down.
- More than six out of ten Canadians (63%) support the federal government's legislation, stating that operations continue while labour negotiations are underway, while 20% are opposed. NDP voters are more likely to be opposed (31%).

REPORT

Detailed Results

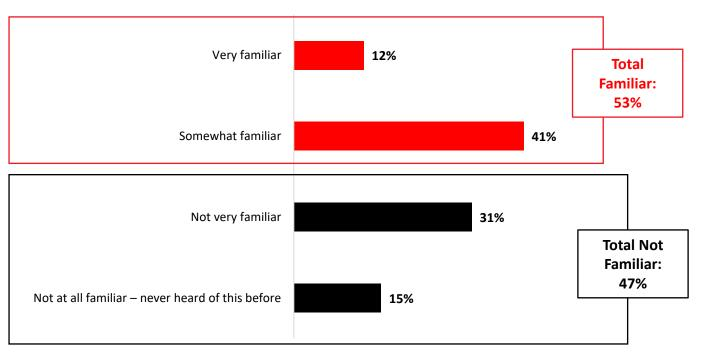




Familiarity with Rail Labour Disruption (1/3)

Q1. How familiar are you of a labour disruption impacting Canada's two main national railways—Canadian National (CN) and Canadian Pacific Kansas City (CPKC)?

Base: All respondents (n=1,602)





Familiarity with Rail Labour Disruption (2/3)

Q1. How familiar are you of a labour disruption impacting Canada's two main national railways—Canadian National (CN) and Canadian Pacific Kansas City (CPKC)?

	Total Canada	ATL	QC	ON	MB/SK	АВ	вс	Male	Female	18-34	35-54	55+	Urban	Sub- Urban	Rural
Unweighted n=	1,602	105	430	621	134	142	170	781	821	424	435	743	712	583	299
Total Familiar	53%	55%	31%	60%	61%	61%	61%	63%	44%	42%	49%	63%	56%	51%	51%
Very familiar	12%	14%	5%	14%	13%	10%	22%	17%	8%	11%	10%	15%	12%	12%	12%
Somewhat familiar	41%	41%	26%	46%	48%	51%	39%	45%	36%	31%	39%	48%	44%	39%	39%
Total Not Familiar	47%	45%	69%	40%	39%	39%	39%	37%	56%	58%	51%	37%	44%	49%	49%
Not very familiar	31%	27%	49%	26%	25%	30%	25%	28%	35%	33%	33%	29%	30%	34%	30%
Not at all familiar – never heard of this before	15%	18%	20%	14%	14%	10%	14%	9%	21%	25%	18%	7 %	14%	15%	19%



Familiarity with Rail Labour Disruption (3/3)

Q1. How familiar are you of a labour disruption impacting Canada's two main national railways—Canadian National (CN) and Canadian Pacific Kansas City (CPKC)?

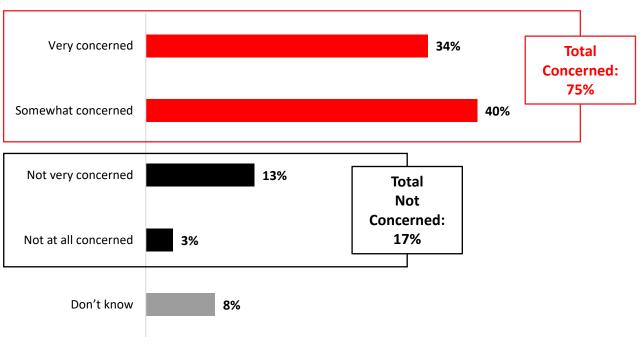
		(Į.	♦NDP	B		PPC
	TOTAL Canada	СРС	LPC	NDP	BQ	GPC	PPC
Weighted n=	1,602	544	312	186	82	87	38
Unweighted n=	1,602	471	364	227	117	74	35
Total Familiar	53%	63%	66%	55%	23%	53%	63%
Very familiar	12%	17%	15%	8%	3%	7%	24%
Somewhat familiar	41%	46%	51%	47%	20%	45%	39%
Total Not Familiar	47%	37%	34%	45%	77%	47%	37%
Not very familiar	31%	29%	28%	23%	64%	29%	32%
Not at all familiar – never heard of this before	15%	8%	6%	22%	13%	19%	5%



Concern About Railway Shutdown Impact (1/3)

Q2. How concerned are you about the negative economic and supply chain impact of Canada's two main railways shutting down due to a labour disruption?

Base: All respondents (n=1,602)





Concern About Railway Shutdown Impact (2/3)

Q2. How concerned are you about the negative economic and supply chain impact of Canada's two main railways shutting down due to a labour disruption?

	Total Canada	ATL	QC	ON	MB/SK	АВ	ВС	Male	Female	18-34	35-54	55+	Urban	Sub- Urban	Rural
Unweighted n=	1,602	105	430	621	134	142	170	781	821	424	435	743	712	583	299
Total Concerned	75%	75%	73%	74%	76%	80%	76%	75%	75%	59%	73%	87%	73%	78%	73%
Very concerned	34%	37%	31%	33%	33%	45%	37%	36%	33%	18%	29%	49%	33%	36%	35%
Somewhat concerned	40%	39%	42%	42%	43%	35%	39%	39%	42%	41%	43%	38%	40%	42%	38%
Total Not Concerned	17%	14%	18%	16%	15%	17%	17%	20%	14%	24%	19%	10%	18%	15%	17%
Not very concerned	13%	11%	15%	13%	13%	11%	15%	15%	12%	19%	14%	9%	14%	12%	15%
Not at all concerned	3%	3%	3%	4%	2%	6%	2%	4%	2%	5%	5%	1%	4%	3%	2%
Don't know	8%	11%	10%	9%	9%	3%	7%	5%	11%	17%	8%	3%	9%	7%	10%



Concern About Railway Shutdown Impact (3/3)

Q2. How concerned are you about the negative economic and supply chain impact of Canada's two main railways shutting down due to a labour disruption?

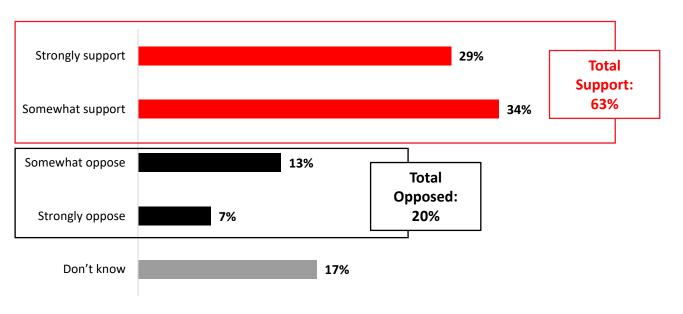
			I.	♦NDP	B		PPC
	TOTAL Canada	СРС	LPC	NDP	BQ	GPC	PPC
Weighted n=	1,602	544	312	186	82	87	38
Unweighted n=	1,602	471	364	227	117	74	35
Total Concerned	75%	84%	83%	65%	84%	68%	67%
Very concerned	34%	44%	40%	26%	30%	29%	36%
Somewhat concerned	40%	40%	44%	40%	54%	39%	30%
Total Not Concerned	17%	12%	14%	27%	12%	22%	21%
Not very concerned	13%	11%	12%	19%	10%	18%	17%
Not at all concerned	3%	1%	2%	8%	2%	4%	4%
I don't know	8%	4%	3%	7%	4%	10%	13%



Support for 'Back-to-Work' Legislation (1/3)

Q3. Some business leaders are calling on the federal government to avoid the potential for economic and supply chain disruption as a result of the labour situation with Canada's two main railways and to pass 'back-to-work' legislation ensuring the railways continue to operate. Do you support or oppose the federal government legislating that operations continue while labour negotiations are underway?

Base: All respondents (n=1,602)





Support for 'Back-to-Work' Legislation (2/3)

Q3. Some business leaders are calling on the federal government to avoid the potential for economic and supply chain disruption as a result of the labour situation with Canada's two main railways and to pass 'back-to-work' legislation ensuring the railways continue to operate. Do you support or oppose the federal government legislating that operations continue while labour negotiations are underway?

Base: All respondents

	Total Canada	ATL	QС	ON	MB/SK	АВ	вс	Male	Female	18-34	35-54	55+	Urban	Sub- Urban	Rural
Unweighted n=	1,602	105	430	621	134	142	170	781	821	424	435	743	712	583	299
Total Support	63%	68%	66%	61%	65%	60%	65%	69%	58%	47%	58%	77%	63%	63%	65%
Strongly support	29%	35%	28%	28%	29%	32%	31%	35%	24%	16%	23%	43%	30%	30%	27%
Somewhat support	34%	33%	38%	33%	36%	28%	34%	34%	34%	31%	36%	34%	33%	34%	37%
Total Opposed	20%	18%	18%	22%	15%	26%	19%	21%	19%	28%	23%	13%	21%	21%	18%
Somewhat oppose	13%	11%	13%	15%	9%	14%	13%	14%	13%	17%	15%	10%	14%	14%	12%
Strongly oppose	7%	6%	5%	7%	6%	12%	6%	8%	6%	11%	8%	3%	7%	7%	6%
Don't know	17%	14%	16%	18%	20%	15%	17%	10%	23%	25%	19%	10%	17%	16%	18%

1.5



Support for 'Back-to-Work' Legislation (3/3)

Q3. Some business leaders are calling on the federal government to avoid the potential for economic and supply chain disruption as a result of the labour situation with Canada's two main railways and to pass 'back-to-work' legislation ensuring the railways continue to operate. Do you support or oppose the federal government legislating that operations continue while labour negotiations are underway?

			*	◆NDP	15		PPC
	TOTAL Canada	СРС	LPC	NDP	BQ	GPC	PPC
Weighted n=	1,602	544	312	186	82	87	38
Unweighted n=	1,602	471	364	227	117	74	35
Net Support	63%	69%	73%	50%	80%	63%	50%
Strongly support	29%	38%	35%	18%	30%	31%	22%
Somewhat support	34%	30%	39%	32%	49%	32%	28%
Net Oppose	20%	18%	19%	31%	15%	28%	36%
Somewhat oppose	13%	13%	12%	18%	10%	22%	16%
Strongly oppose	7%	5%	6%	14%	5%	6%	19%
I don't know	17%	13%	8%	18%	6%	10%	14%

REPORT

Detailed Methodology





Weighted and Unweighted Sample (1/2)

The table below presents the Canadian geographic distribution of respondents before weighting.

	Unweighted	Weighted
Province	1,602	1,602
British Columbia	170	223
Alberta	142	177
Manitoba/Saskatchewan	134	103
Ontario	621	621
Quebec	430	370
Atlantic	105	108



Weighted and Unweighted Sample (2/2)

The following tables present the demographic distribution of respondents according to gender, age and language (mother tongue) for Canada.

The table below presents the Canadian geographic distribution of respondents before weighting.

	Unweighted	Weighted
Gender	1,602	1,602
Male	781	781
Female	821	821
Age	1,602	1,602
18 to 34	424	428
35 to 54	435	515
55+	743	660
Language (Mother tongue)	1,602	1,602
English	1,033	1,135
French	417	316
Other	149	148

Our Services

- Leger
 Marketing research and polling
- Customer Experience (CX)
 Strategic and operational customer experience consulting services
- Leger Analytics (LEA)
 Data modelling and analysis
- Leger Opinion (LEO)
 Panel management
- Leger Communities
 Online community management
- Leger Digital
 Digital strategy and user experience
- International Research
 Worldwide Independent Network (WIN)

600 EMPLOYEES

185 CONSULTANTS





8 OFFICES

MONTREAL | QUEBEC CITY | TORONTO | WINNIPEG EDMONTON | CALGARY | VANCOUVER | NEW YORK



Our Commitments to Quality



Leger is a member of the <u>Canadian Research Insights Council (CRIC)</u>, the industry association for the market/survey/insights research industry.



Leger is a member of <u>ESOMAR</u> (European Society for Opinion and Market Research), the global association of opinion polls and marketing research professionals. As such, Leger is committed to applying the <u>international ICC/ESOMAR</u> code of Market, Opinion and Social Research and Data Analytics.

Leger is also a member of the <u>Insights Association</u>, the American Association of Marketing Research Analytics.



Leger is a sponsor of <u>CAIP Canada</u>, Canada's professional body for Certified Analytics and Insights Professionals who uphold CRIC's marketing research and public opinion research standards. CAIP Canada is globally endorsed by ESOMAR and the MRII/University of Georgia.

