Report

Manitoba Vaccination

January 2021

Winnipeg Free Press





DATE 2021-01-28



METHODOLOGY



Methodology

Study Population

• Manitoba residents, aged 18 and older.

Data Collection

- A total of n=800 online surveys were conducted via Leger's online panel, LEO.
- Interviews were conducted from January 15 to January 21, 2021.

Statistical Analysis

- As a non-probability internet survey, a margin of error is technically not to be reported.
- If the data were collected through a probability sample of Manitobans, the margin of error would be ±3.5%, 19 times out of 20.
- Using data from the 2016 Census, results were weighted according to age, gender and region in order to ensure a representative sample of the population.
- The numbers presented have been rounded to the nearest whole number. However, raw values were used to calculate the sums presented and therefore may not correspond to the manual addition of these numbers.



Key Findings

Key Findings



COVID-19 Vaccination

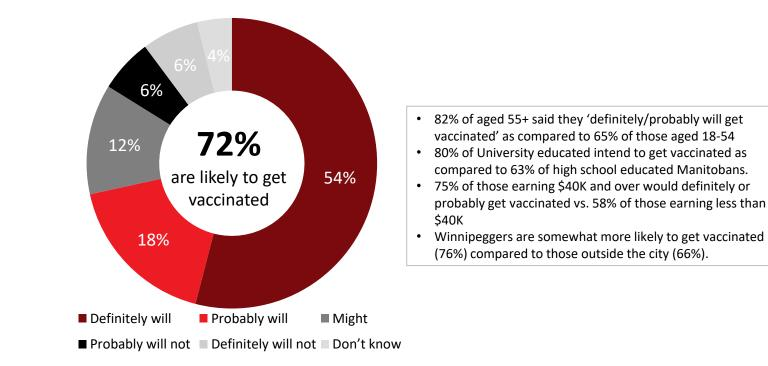
- Intention to get vaccinated: overall, 72% of Manitobans intend to get vaccinated when the vaccine is widely available.
 - Intention is higher among elderly (aged 55 years and over) than other age groups. 82% of those aged 55+ said they 'definitely/probably will' get vaccinated' as compared to 65% of those aged 18-54.
 - Over two-thirds Manitobans agree that the vaccine should be mandatory for all healthcare workers.
- Vaccine Safety: Vaccine safety is a concern as 57% don't want to be in the first wave of people getting vaccinated, they want to delay to ascertain the side effects. 49% also mentioned that they are generally pro-vaccine but worried about the safety of this vaccine.
 - About two in five Manitobans indicated they want to get more information about the side-effects of the vaccine. Effectiveness of COVID vaccine is also a topic of interest among Manitobans.
 - In terms of timeframe, half of the Manitobans believe they will be vaccinated by the summer this year. 25% of older Manitobans (age 55+) expect to get vaccinated within next 2-3 months (vs. 10% of aged 18-54). About 14% of those aged 18-34 don't expect to get vaccinated by next year.
- **Role of government:** Majority of residents (71%) are comfortable with how Manitoba government is determining priority groups for early vaccination.
 - 60% Manitobans are confident that the provincial government will be able to ensure that vaccine is available to all those who want to get vaccinated.



Detailed Results COVID-19 Vaccination

Almost three quarters of Manitobans intend to get vaccinated. Older residents more willing to get vaccinated than younger age groups





CV2: When vaccines for COVID-19 are widely available in Manitoba, will you...? Base : Manitoba Residents (n=800)

Over two-thirds Manitobans agree that the vaccine should be mandatory for healthcare workers, half are worried about its safety.



% Who Agree

The COVID vaccine should be mandatory for all healthcare, long-term care and homecare workers

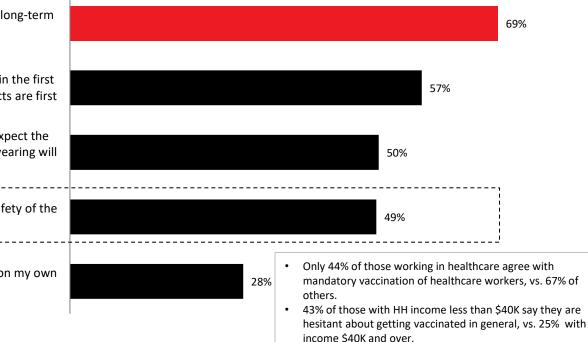
I want to get the COVID-19 vaccine, but I don't want to be in the first wave of people who get it. I want to see what the side effects are first

As soon as a majority of Manitobans are vaccinated, I expect the public health measures, like social distancing and mask wearing will no longer be required

I am pro-vaccine generally, but I'm worried about the safety of the COVID-19 vaccine

I'm hesitant when it comes to vaccines and prefer to rely on my own immune system for protection

CV12: Do you agree or disagree with the following statements...? Base : Manitoba Residents (n=800)



• Females are more likely to say they are pro-vaccine but worried about safety of this vaccine (55% vs. 43% males)



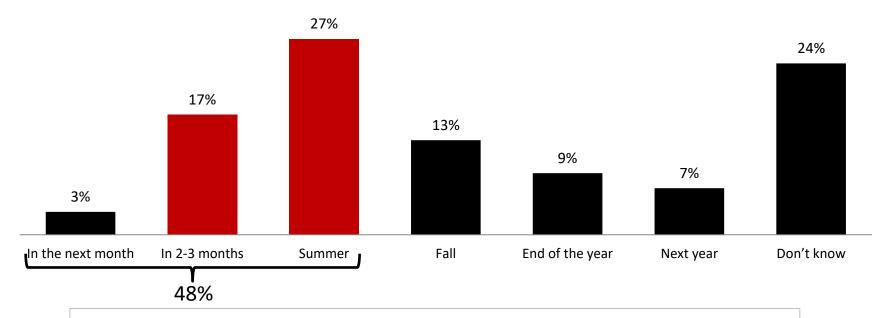
About two in five Manitobans want to know more about side-effects and effectiveness of COVID vaccine

41% 36% 34% 28% 18% 17% 14% 13% 11% 9% 6% 4% 2% 1% 14% 4%

What are the side effects Effectiveness – protection from COVID How long will I be immune Effectiveness on new strains of the virus Existing health conditions that should be considered Time it takes before I am immune Has it followed all the Health Canada testing protocols Any allergies to be aware of The test data/Results The science behind it/Ingredients Who should get vaccinated and should not The ages and genders of people who it was tested on The country where it was manufactured Other Not interested in any more information that I have already heard Don't know

CV10:When it comes to the COVID vaccines, what information would you like to know about them? Please select the top 3 things you would like to know. Base : Manitoba Residents (n=800)

About half expect to be vaccinated by this summer, another quarter of Manitobans are unsure.



- 25% of those age 55 and older expect to get vaccinated within next 2-3 months (vs. 10% of aged 18-54). About 14% of those aged 18-34 are expecting to get vaccinated by next year vs. 3% of those aged 35+.
- Of those who intend to get vaccinated, 26% expect to be vaccinated within next 2-3 months, and additional 51% expect to be vaccinated in summer/fall this year.

CV7:When do you expect to get vaccinated?

Base : Manitoba Residents (n=800)

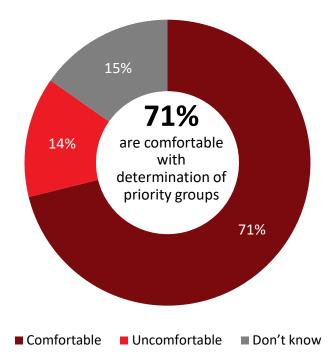
Leger



Detailed Results Vaccination- Government

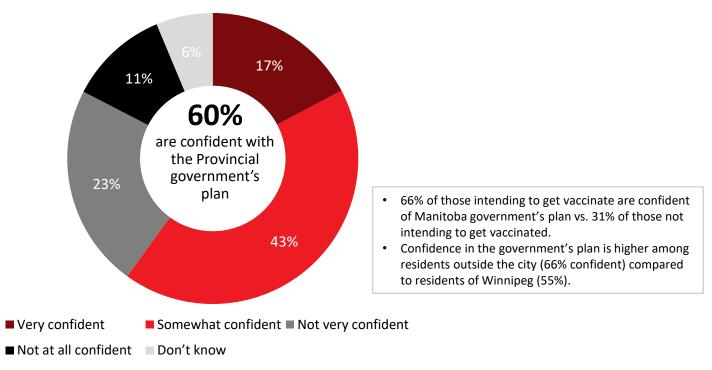
About three-quarters of Manitobans are comfortable with how provincial government determined priority groups





CV19:Are you comfortable or uncomfortable with how the priority groups for vaccination are being determined? Base : Manitoba Residents (n=800) Three in five Manitobans are confident of provincial government's plan to ensure all willing residents will get vaccinated





CV8:How confident are you that the Provincial government has a plan that will ensure all Manitobans who want to get vaccinated will get vaccinated as soon as it is available?



RESPONDENTS PROFILE



RESPONDENT PROFILE – Manitoba

	Weighted
n=	800
Gender	(%)
Male	49
Female	51
Age	
18 to 34	30
35 to 54	33
55 years of age or older	37
Region	
Winnipeg	57
Rest of MB	43

	Weighted
n=	800
Household Income	(%)
Less than \$40K	21
\$40K to less than \$80K	31
\$80K and over	36
Employment Status	
Employed	51
Retired	25
Unemployed, laid-off due to COVID-19	8
Student	8
Homemaker	3
Other	4



OUR SERVICES

• Leger Marketing research and polling

• Leger Metrics Real-time VOC satisfaction measurement

Leger Analytics
Data modeling and analysis

• Legerweb Panel management

• Leger Communities Online community management

• Leger Digital Digital strategy and user experience

 International Research Worldwide Independent Network (WIN)

185 600 **EMPLOYEES** CONSULTANTS OFFICES CALGARY | EDMONTON | MONTREAL | PHILADELPHIA QUEBEC CITY | TORONTO | VANCOUVER | WINNIPEG

OUR CREDENTIALS



CRIC

ANADIAN RESEARCH ISIGHTS COUNCIL E CONSEIL DE RECHERCHE I D'INTELLIGENCE IARKETING CANADIEN Leger is a member of the <u>Canadian Research Insights Council (CRIC)</u>, the industry association for the market/survey/insights research industry.



Leger is a member of <u>ESOMAR</u> (European Society for Opinion and Market Research), the global association of opinion polls and marketing research professionals. As such, Leger is committed to applying the <u>international</u> <u>ICC/ESOMAR</u> code of Market, Opinion and Social Research and Data Analytics.



Leger is also a member of the <u>Insights Association</u>, the American Association of Marketing Research Analytics.



We know Canadians









