

REPORT

Canadian Foreign Affairs

Survey of Canadians



DATE 2023-10-24



Methodology



Method

Online survey among respondents 18 years of age or older.

(Canadian sample: n= 1,521).

Respondents had the option of completing the survey in English or in French and were randomly recruited using LEO's online panel.



When

October 20th to October 22th, 2023



Margin of error

For comparison purposes, a probability sample of this size yields a margin of error no greater than ±2.51%, (19 times out of 20) for the Canadian sample.



Weighting

Results were weighted according to age, gender, mother tongue, region, education and presence of children in the household in order to ensure a representative sample of the Canadian population.



Methodology



Significant differences

Data in bold **red** characters indicate a significantly lower proportion than that of other respondents. Conversely, data in bold **green** characters indicate a significantly higher proportion than that of other respondents.



Rounded data

The numbers presented have been rounded up. However, the numbers before rounding were used to calculate the sums presented and might therefore not correspond to the manual addition of these numbers.



Questions

Have questions about the data presented in this report? Please contact Christian Bourque, Executive Vice-President, Eastern Canada at the following e-mail addresses: cbourque@leger360.com A more detailed methodology is presented in the Appendix.



Methodology

Leger is the polling firm that has presented the most accurate election survey data, on average, over the last ten years in Canada. During the last federal election in 2021, Leger was once again the most accurate firm in the country. This accuracy is attributed to the quality of the LEO panel and rigorous application of methodological rules by Leger's 600 employees, including 200 professionals in Leger's eight offices across Canada (Montreal, Toronto, Quebec City, Winnipeg, Calgary, Edmonton and Vancouver) and in the United States (New York).

Poll aggregator 338Canada.com gave Leger the highest rating among all polling firms in Canada for the accuracy of its studies. See https://338canada.com/pollster-ratings.htm

2021 CANADIAN FEDERAL ELECTION	(%	F	+NDP	B	PPC	
LEGER SURVEY Published in <i>Le Journal de Montréal</i> and The National Post/Postmedia September 18, 2021	33%	32%	19%	7%	6%	2%
OFFICIAL RESULTS 2021 Canadian Federal Election*	33.7%	32.6%	17.8%	7.7%	5.0%	2.3%





Key highlights

Numerous conflicts and wars are currently occurring around the world. From October 20 to 22, 2023, we surveyed Canadians to better understand their opinions on Government of Canada's role in global conflicts and foreign affairs.

Some of the key highlights of our survey about Canadian foreign affairs include...

- 57% of Canadians think that the Government of Canada should play a more visible role when it comes to the United Nations, 51% think the same about foreign diplomacy, 48% about foreign aid and 43% about military intervention or support.
- 42% of Canadians feel like the Government of Canada should be less aligned with American foreign policy. However, 49% believe that being a close ally to the United States helps Canada internationally, while 29% think it hurts Canada.
- When it comes to the conflict in Ukraine, 30% of Canadians think that the Government of Canada should increase its efforts in regard to humanitarian aid and its diplomatic efforts to support Ukraine. A smaller proportion think that the Government should increase their efforts for military training (23%) or supplying ammunition and other military supplies (20%).
- 45% of Canadians believe that the Government of Canada should maintain current levels of financial aid to Ukraine.

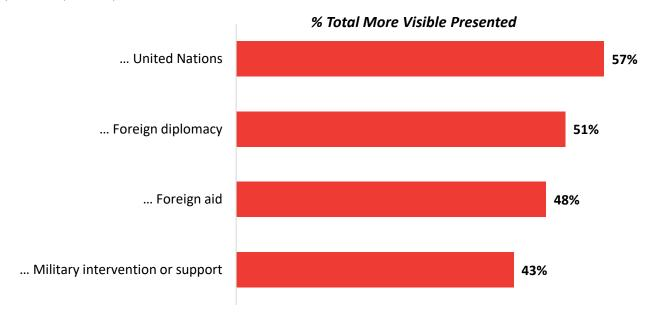


 $\mathsf{R}\;\mathsf{E}\;\mathsf{P}\;\mathsf{O}\;\mathsf{R}\;\mathsf{T}$ **Detailed** Results



Government of Canada's Role in Foreign Affairs (1/2)

Q1. In your view, should the Government of Canada play a more visible or more discreet role on the world stage when it comes to...





Government of Canada's Role in Foreign Affairs (2/2)

Q1. In your view, should the Government of Canada play a more visible or more discreet role on the world stage when it comes to...

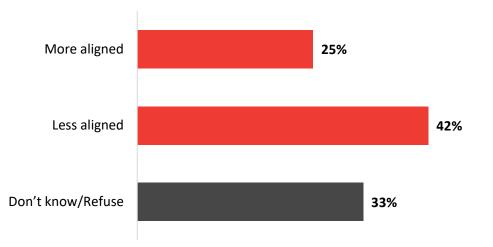
Base: All respondent

% Total More Visible Presented	Total Canada	ATL	QC	ON	MB/SK	АВ	вс	18-34	35-54	55+	Male	Female
Weighted n=	1,521	103	352	590	97	169	211	404	490	627	740	781
Unweighted n=	1,521	100	409	601	126	126	159	388	585	548	795	726
United Nations	57%	51%	65%	59%	46%	43%	59%	48%	55%	64%	61%	53%
Foreign diplomacy	51%	38%	54%	53%	39%	38%	60%	46%	49%	54%	56%	45%
Foreign aid	48%	44%	54%	49%	38%	37 %	49%	47%	47%	49%	47%	48%
Military intervention or support	43%	43%	43%	45%	41%	40%	43%	32%	42%	51%	50%	36%



Canada's Alignment with American Policy

Q2. When it comes to Canada's foreign affairs, do you feel Canada should be more or less aligned with American foreign policy?

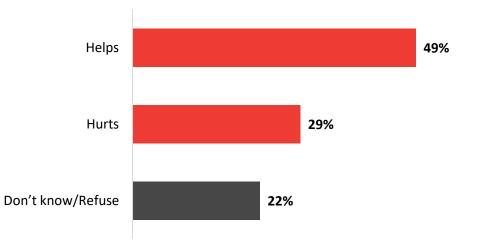


	Total Canada	ATL	QC	ON	MB/SK	АВ	ВС	18-34	35-54	55+	Male	Female
Weighted n=	1,521	103	352	590	97	169	211	404	490	627	740	781
Unweighted n=	1,521	100	409	601	126	126	159	388	585	548	795	726
More aligned	25%	24%	27%	24%	27%	23%	27%	24%	24%	27%	33%	18%
Less aligned	42%	38%	37 %	44%	35%	56%	41%	43%	41%	43%	44%	41%
Don't know/Refuse	33%	39%	36%	32%	38%	21%	32%	34%	35%	30%	23%	42%



Impact of Canada's Relationship with the US

Q3. Do you feel that being a close ally to the United States, helps or hurts Canada internationally?

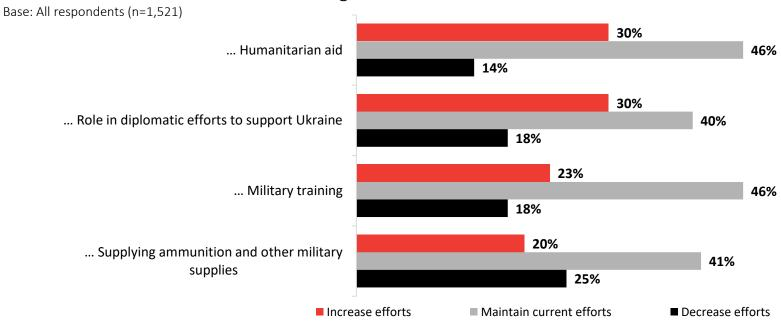


	Total Canada	ATL	QC	ON	MB/SK	АВ	ВС	18-34	35-54	55+	Male	Female
Weighted n=	1,521	103	352	590	97	169	211	404	490	627	740	781
Unweighted n=	1,521	100	409	601	126	126	159	388	585	548	795	726
Helps	49%	42%	48%	49%	41%	58%	51%	42%	46%	55%	57%	41%
Hurts	29%	31%	27%	31%	26%	26%	28%	31%	29%	27%	27%	31%
Don't know/Refuse	22%	27%	25%	20%	32%	15%	21%	27%	24%	17%	16%	28%



Canada's Involvement in the Ukraine Conflict (1/2)

Q4. When it comes to the conflict in Ukraine, what do you feel should be the Government of Canada's involvement in the following?





Canada's Involvement in the Ukraine Conflict (2/2)

Q4. When it comes to the conflict in Ukraine, what do you feel should be the Government of Canada's involvement in the following?

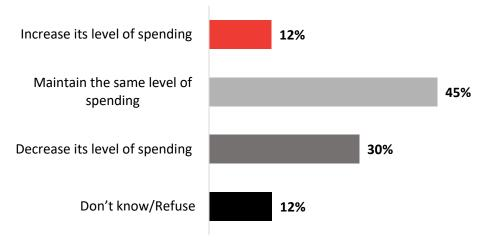
Base: All respondents

	Total Canada	ATL	QC	ON	MB/SK	АВ	вс	18-34	35-54	55+	Male	Female
Weighted n=	1,521	103	352	590	97	169	211	404	490	627	740	781
Unweighted n=	1,521	100	409	601	126	126	159	388	585	548	795	726
Humanitarian aid												
Increase efforts	30%	23%	35 %	32%	21 %	17%	33%	33%	26 %	31%	31%	29%
Maintain current efforts	46%	48%	47%	45%	48%	52%	39%	37 %	41%	55%	47%	45%
Decrease efforts	14%	15%	8%	13%	14%	23%	16%	14%	20%	8%	16%	11%
Role in diplomatic efforts to support Ukraine												
Increase efforts	30%	28%	34%	29%	29%	16%	35%	29%	23%	35%	31%	28%
Maintain current efforts	40%	40%	41%	43%	38%	41%	35%	31%	38%	49%	40%	41%
Decrease efforts	18%	11%	12 %	18%	15%	33%	17%	21%	24%	10%	22%	14%
Military training												
Increase efforts	23%	22%	25%	23%	29%	17%	23%	17%	21%	28%	27%	19%
Maintain current efforts	46%	43%	47%	47%	41%	52%	42%	45%	42%	50%	46%	47%
Decrease efforts	18%	17%	15%	18%	15%	20%	19%	18%	22%	14%	20%	15%
Supplying ammunition and other military supp	plies											
Increase efforts	20%	22%	24%	20%	24%	11%	21%	18%	15%	26%	24%	17%
Maintain current efforts	41%	42%	38%	44%	33%	46%	38%	37%	39%	45%	42%	41%
Decrease efforts	25%	19%	24%	25%	25%	32%	24%	25%	30%	21%	28%	23%



Canada's Financial Aid to Ukraine

Q5. With regard to the financial aid that the Canadian government is providing to Ukraine, do you think that Canada should...



	Total Canada	ATL	QC	ON	MB/SK	АВ	ВС	18-34	35-54	55+	Male	Female
Weighted n=	1,521	103	352	590	97	169	211	404	490	627	740	781
Unweighted n=	1,521	100	409	601	126	126	159	388	585	548	795	726
Increase its level of spending	12%	11%	15%	15%	11%	3%	11%	11%	8%	16%	15%	10 %
Maintain the same level of spending	45%	42%	46%	46%	46%	42%	46%	41%	43%	49%	47%	43%
Decrease its level of spending	30%	28%	27%	28%	26%	45%	30%	31%	34%	26%	31%	29%
Don't know/Refuse	12%	19%	12%	11%	18%	10%	13%	16%	14%	9%	6%	18%

REPORT

Detailed Methodology





Weighted and Unweighted Sample (1/2)

The table below presents the Canadian geographic distribution of respondents before weighting.

	Unweighted	Weighted
Province	1,521	1,521
British Columbia	159	211
Alberta	126	169
Manitoba/Saskatchewan	126	97
Ontario	601	590
Quebec	409	352
Atlantic	100	103



Weighted and Unweighted Sample (2/2)

The following tables present the demographic distribution of respondents according to gender, age and language (mother tongue) for Canada.

The table below presents the Canadian geographic distribution of respondents before weighting.

	Unweighted	Weighted
Gender	1,521	1,521
Male	795	740
Female	726	781
Age	1,521	1,521
18 to 34	388	404
35 to 54	548	627
55+	548	627
Language (Mother tongue)	1,521	1,521
English	975	1,057
French	359	300
Other	186	162

Our Services

- Leger
 Marketing research and polling
- Customer Experience (CX)
 Strategic and operational customer experience consulting services
- Leger Analytics (LEA)
 Data modelling and analysis
- Leger Opinion (LEO)
 Panel management
- Leger Communities
 Online community management
- Leger Digital
 Digital strategy and user experience
- International Research
 Worldwide Independent Network (WIN)

600 EMPLOYEES

185 CONSULTANTS





8 OFFICES

MONTREAL | QUEBEC CITY | TORONTO | WINNIPEG EDMONTON | CALGARY | VANCOUVER | NEW YORK



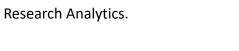
Our Commitments to Quality



Leger is a member of the <u>Canadian Research Insights Council (CRIC)</u>, the industry association for the market/survey/insights research industry.



Leger is a member of <u>ESOMAR</u> (European Society for Opinion and Market Research), the global association of opinion polls and marketing research professionals. As such, Leger is committed to applying the <u>international ICC/ESOMAR</u> code of Market, Opinion and Social Research and Data Analytics.



Leger is also a member of the <u>Insights Association</u>, the American Association of Marketing Research Analytics.



Leger is a sponsor of <u>CAIP Canada</u>, Canada's professional body for Certified Analytics and Insights Professionals who uphold CRIC's marketing research and public opinion research standards. CAIP Canada is globally endorsed by ESOMAR and the MRII/University of Georgia.

