

#### REPORT

### **Canadians' Opinons on the Carbon Tax Relief**

Survey of Canadians



DATE 2023-11-21



## Methodology









#### Method

Online survey among respondents 18 years of age or older. (Canadian sample: n= 1,531) Respondents had the option of

completing the survey in English or in French and were randomly recruited using LEO's online panel.

#### When

November 17t<sup>h</sup> to November 19<sup>th</sup>, 2023

#### Margin of error

For comparison purposes, a probability sample of this size yields a margin of error no greater than ±2.50%, (19 times out of 20) for the Canadian sample.

#### Weighting

Results were weighted according to age, gender, mother tongue, region, education and presence of children in the household in order to ensure a representative sample of the Canadian population.



## Methodology







#### Significant Differences

Data in bold **red** characters indicate a significantly lower proportion than that of other respondents. Conversely, data in bold **green** characters indicate a significantly higher proportion than that of other respondents.

#### **Rounded Data**

The numbers presented have been rounded up. However, the numbers before rounding were used to calculate the sums presented and might therefore not correspond to the manual addition of these numbers.

#### Questions

Have questions about the data presented in this report? Please contact Christian Bourque, Executive Vice-President, Eastern Canada at the following e-mail addresses: cbourque@leger360.com A more detailed methodology is presented in the Appendix.



# Methodology

Leger is the polling firm that has presented the most accurate election survey data, on average, over the last ten years in Canada. During the last federal election in 2021, Leger was once again **the most accurate firm in the country**. This accuracy is attributed to the quality of the LEO panel and rigorous application of methodological rules by Leger's 600 employees, including 200 professionals in Leger's eight offices across Canada (Montreal, Toronto, Quebec City, Winnipeg, Calgary, Edmonton and Vancouver) and in the United States (New York).

Poll aggregator 338Canada.com gave Leger the highest rating among all polling firms in Canada for the accuracy of its studies. See <u>https://338canada.com/pollster-ratings.htm</u>

2021 CANADIAN FEDERAL ELECTION	C	Ŀ	+NDP	ß	PPC	
<b>LEGER SURVEY</b> Published in <i>Le Journal de Montréal</i> and The National Post/Postmedia September 18, 2021	33%	32%	19%	7%	6%	2%
<b>OFFICIAL RESULTS</b> 2021 <b>Canadian</b> Federal Election*	33.7%	32.6%	17.8%	7.7%	5.0%	2.3%



\*The official results were obtained from Elections Canada on September 24, 2021, at 9:45 a.m. EDT.



# Key highlights

From November 17 to 19, 2023, we surveyed Canadians to know more about their opinion on the carbon tax relief.

# Some of the key highlights of our survey on the carbon tax relief include...

- 44% of Canadians think they have a good understanding of how the carbon tax works in Canada, while 56% don't understand it. Canadians who own their house are more likely to understand how the carbon tax works (49%).
- 63% of Canadians support the decision to exempt home heating oil from the carbon price. This proportion is higher (78%) in the Atlantic provinces.
- A vast majority of Canadians (70%) would support the decision to expand the carve-out to all home heating fuel, while 36% would oppose this decision. Canadians living in rural areas (76%) are more likely to support the decision to expand the carve-out.
- More than a third (36%) of Canadians have, themselves or someone in their household, received a carbon-tax-related rebate in the past. This proportion is significantly higher in the prairies (68%), Alberta (61%) and Ontario (43%).



#### REPORT

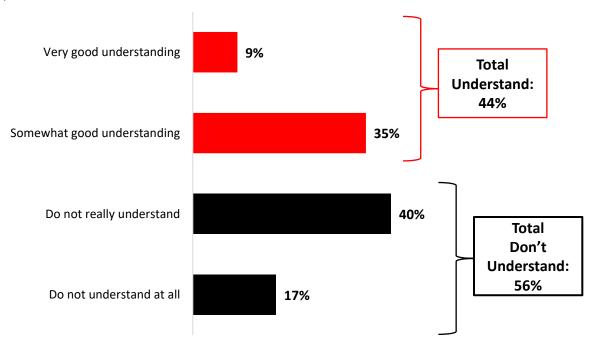
# Detailed Results





### Understanding of the Carbon Tax (1/2)

**Q1.** To what extent do you feel you understand how the carbon pricing market and what people refer to sometimes as the carbon tax works in Canada? Base: All respondents (n=1,531)





### Understanding of the Carbon Tax (2/2)

**Q1.** To what extent do you feel you understand how the carbon pricing market and what people refer to sometimes as the carbon tax actually work in Canada? Base: All respondents

																Housing	situation
	TOTAL Canada	ATL	QC	ON	MB/SK	AB	вс	Male	Female	18-34	35-54	55+	Urban	Sub- urban	Rural	Own	Rent
Weighted n=	1,531	103	354	593	99	169	213	746	785	408	493	630	600	624	292	957	549
Unweighted n=	1,531	101	426	601	127	126	150	737	794	367	546	618	615	604	299	1,006	506
Total Understand	44%	50%	34%	47%	54%	52%	36%	<b>56%</b>	32%	44%	44%	43%	43%	42%	51%	<b>49%</b>	35%
Very good understanding	9%	9%	4%	10%	12%	16%	7%	14%	5%	10%	9%	8%	9%	9%	9%	10%	8%
Somewhat good understanding	35%	41%	30%	37%	42%	37%	29%	42%	28%	33%	36%	35%	34%	32%	42%	39%	27%
Total Don't Understand	56%	50%	66%	53%	46%	48%	64%	44%	<b>68%</b>	56%	56%	57%	57%	58%	<b>49%</b>	51%	65%
Do not really understand	40%	35%	47%	37%	28%	34%	47%	32%	<b>47%</b>	35%	39%	43%	40%	43%	32%	39%	42%
Do not understand at all	17%	15%	19%	16%	18%	14%	17%	<b>12%</b>	21%	<b>21%</b>	17%	<b>13%</b>	18%	15%	17%	<b>13%</b>	23%

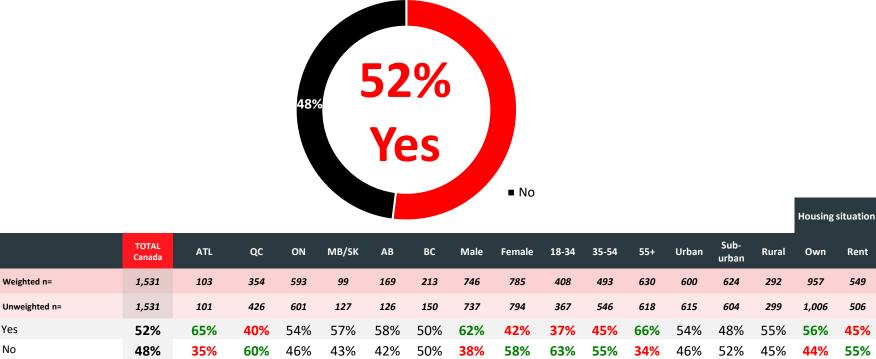


### **Awareness of the Carve-Out**

Yes

No

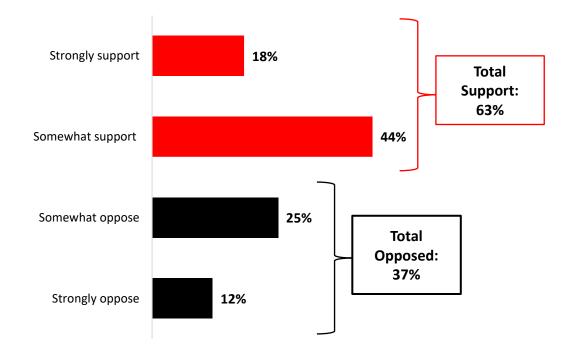
Q2. Recently, the Government of Canada announced a form of relief to homeowners in rural and lower-income regions who heat their home with heating oil, referred to as the carve-out. Were you aware of this decision by the government? Base: All respondents (n=1,531)





### Support for the Exemption on Heating Oil (1/2)

**Q3.** Do you support or oppose this decision to exempt home heating oil from the carbon price? Base: All respondents (n=1,531)





### Support for the Exemption on Heating Oil (2/2)

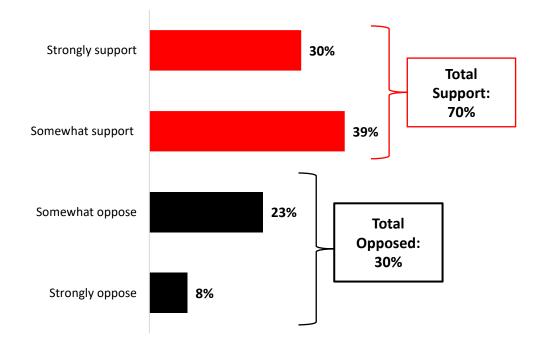
**Q3.** Do you support or oppose this decision to exempt home heating oil from the carbon price? Base: All respondents

																Housing	situation
	TOTAL Canada	ATL	QC	ON	MB/SK	AB	BC	Male	Female	18-34	35-54	55+	Urban	Sub- urban	Rural	Own	Rent
Weighted n=	1,531	103	354	593	99	169	213	746	785	408	493	630	600	624	292	957	549
Unweighted n=	1,531	101	426	601	127	126	150	737	794	367	546	618	615	604	299	1,006	506
Total Support	63%	78%	57%	65%	61%	59%	62%	61%	64%	67%	62%	60%	64%	<b>59%</b>	68%	62%	63%
Strongly support	18%	41%	11%	19%	21%	16%	19%	21%	16%	<b>12%</b>	18%	23%	16%	17%	28%	19%	17%
Somewhat support	44%	37%	46%	46%	40%	43%	43%	41%	47%	55%	44%	38%	48%	42%	40%	43%	46%
Total Opposed	37%	22%	43%	35%	39%	41%	38%	39%	36%	33%	38%	40%	36%	41%	32%	38%	37%
Somewhat oppose	25%	<b>16%</b>	<b>31%</b>	25%	20%	25%	23%	23%	28%	26%	25%	24%	25%	28%	<b>20%</b>	24%	27%
Strongly oppose	12%	6%	11%	10%	19%	16%	15%	16%	<b>9%</b>	7%	13%	15%	11%	13%	13%	14%	<b>10%</b>



### Support for the Expansion of this Exemption (1/2)

**Q4.** Would you support or oppose a decision to expand this exemption (carve-out) to all home heating fuel? Base: All respondents (n=1,531)





### Support for the Expansion of this Exemption (2/2)

**Q4.** Would you support or oppose a decision to expand this exemption (carve-out) to all home heating fuel? Base: All respondents

																Housing	situation
	TOTAL Canada	ATL	QC	ON	MB/SK	AB	вс	Male	Female	18-34	35-54	55+	Urban	Sub- urban	Rural	Own	Rent
Weighted n=	1,531	103	354	593	99	169	213	746	785	408	493	630	600	624	292	957	549
Unweighted n=	1,531	101	426	601	127	126	150	737	794	367	546	618	615	604	299	1,006	506
Total Support	70%	77%	<b>60%</b>	73%	75%	78%	62%	71%	69%	67%	71%	70%	69%	67%	76%	69%	71%
Strongly support	30%	36%	18%	32%	39%	45%	29%	37%	24%	21%	30%	37%	27%	29%	42%	34%	24%
Somewhat support	39%	41%	42%	42%	36%	33%	33%	34%	44%	46%	41%	34%	42%	39%	34%	35%	46%
Total Opposed	30%	23%	40%	27%	25%	22%	38%	29%	31%	33%	29%	30%	31%	33%	24%	31%	29%
Somewhat oppose	23%	20%	28%	21%	17%	19%	26%	20%	26%	28%	22%	<b>19%</b>	23%	24%	18%	22%	23%
Strongly oppose	8%	3%	12%	<b>6%</b>	8%	3%	12%	10%	<b>6%</b>	5%	6%	11%	7%	9%	7%	8%	7%



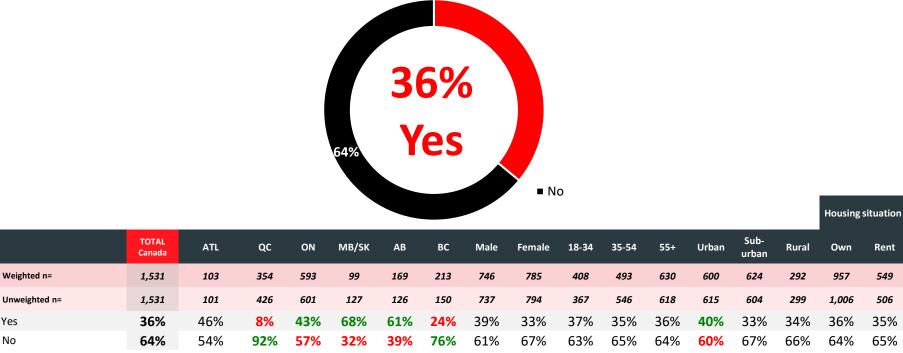
### **Carbon Tax-Related Rebates**

Weighted n=

Yes

No

**Q5.** The carbon pricing model in Canada may provide some households with certain tax rebates at the time Canadians file their taxes. Have you yourself or someone in your household received a carbon-tax related rebate in the past? Base: All respondents (n=1,531)



REPORT

# Detailed Methodology





# Weighted and Unweighted Sample (1/3)

The table below presents the Canadian geographic distribution of respondents before weighting.

	Unweighted	Weighted
Province	1,531	1,531
British Columbia	150	213
Alberta	126	169
Manitoba/Saskatchewan	127	99
Ontario	601	593
Quebec	426	354
Atlantic	101	103



# Weighted and Unweighted Sample (2/3)

The following tables present the demographic distribution of respondents according to gender, age and language (mother tongue) for Canada.

The table below presents the Canadian geographic distribution of respondents before weighting.

	Unweighted	Weighted
Gender	1,531	1,531
Male	737	746
Female	794	785
Age	1,531	1,531
18 to 34	367	408
35 to 54	546	493
55+	618	630
Language (Mother tongue)	1,531	1,531
English	950	1,032
French	374	302
Other	207	197

### **Our Services**

• Leger Marketing research and polling

#### • Customer Experience (CX)

Strategic and operational customer experience consulting services

- Leger Analytics (LEA) Data modelling and analysis
- Leger Opinion (LEO) Panel management
- Leger Communities Online community management
- Leger Digital Digital strategy and user experience
- International Research
  Worldwide Independent Network (WIN)

600 EMPLOYEES 185 CONSULTANTS







MONTREAL | QUEBEC CITY | TORONTO | WINNIPEG EDMONTON | CALGARY | VANCOUVER | NEW YORK



## **Our Commitments to Quality**

market/survey/insights research industry.

CANADIAN RESEARCH INSIGHTS COUNCIL LE CONSEIL DE RECHERCHE ET D'INTELLIGENCE MARKETING CANADIEN

ESOMAR MEMBER ASSOCIATION MEMBER

Analytics. Analytics. Leger is also a Research Ana



Le<u>Q</u>ei

Leger is a sponsor of <u>CAIP Canada</u>, Canada's professional body for Certified Analytics and Insights Professionals who uphold CRIC's marketing research and public opinion research standards. CAIP Canada is globally endorsed by ESOMAR and the MRII/University of Georgia.

Leger is a member of <u>ESOMAR</u> (European Society for Opinion and Market Research), the global association of opinion polls and marketing research professionals. As such, Leger is committed to applying the <u>international ICC/ESOMAR</u> code of Market, Opinion and Social Research and Data Analytics.

Leger is a member of the Canadian Research Insights Council (CRIC), the industry association for the

Leger is also a member of the <u>Insights Association</u>, the American Association of Marketing Research Analytics.