

REPORT

Opinion on the British Monarchy in Canada

Survey of Canadians





DATE 2023-09-11

Methodology



Method

Online survey among respondents 18 years of age or older.

(Canadian sample: n= 1,526).

Respondents had the option of completing the survey in English or in French and were randomly recruited using LEO's online panel.



When

September 8th to September 10th, 2023



Margin of error

For comparison purposes, a probability sample of this size yields a margin of error no greater than ±2.5%, (19 times out of 20) for the Canadian sample.



Weighting

Results were weighted according to age, gender, mother tongue, region, education and presence of children in the household in order to ensure a representative sample of the Canadian population.



Methodology



Significant differences

Data in bold **red** characters indicate a significantly lower proportion than that of other respondents. Conversely, data in bold **green** characters indicate a significantly higher proportion than that of other respondents.



Rounded data

The numbers presented have been rounded up. However, the numbers before rounding were used to calculate the sums presented and might therefore not correspond to the manual addition of these numbers.



Questions

Have questions about the data presented in this report? Please contact Christian Bourque, Executive Vice-President, Eastern Canada at the following e-mail addresses: cbourque@leger360.com A more detailed methodology is presented in the Appendix.



Methodology

Leger is the polling firm that has presented the most accurate election survey data, on average, over the last ten years in Canada. During the last federal election in 2021, Leger was once again **the most accurate firm in the country**. This accuracy is attributed to the quality of the LEO panel and rigorous application of methodological rules by Leger's 600 employees, including 200 professionals in Leger's eight offices across Canada (Montreal, Toronto, Quebec City, Winnipeg, Calgary, Edmonton and Vancouver) and in the United States (New York).

Poll aggregator 338Canada.com gave Leger the highest rating among all polling firms in Canada for the accuracy of its studies. See https://338canada.com/pollster-ratings.htm

2021 CANADIAN FEDERAL ELECTION	(%	F	+NDP	B	PPC	
LEGER SURVEY Published in <i>Le Journal de Montréal</i> and The National Post/Postmedia September 18, 2021	33%	32%	19%	7%	6%	2%
OFFICIAL RESULTS 2021 Canadian Federal Election*	33.7%	32.6%	17.8%	7.7%	5.0%	2.3%





Key highlights (1 of 2)

To commemorate the first anniversary of Queen Elizabeth II's passing, we conducted a survey to gain insight into Canadians' views on the monarchy in Canada. From September 8 to 10, 2023, we surveyed Canadians to better understand their perceptions of the monarchy and its place in Canada.

Some of the key highlights of our survey about the monarchy in Canada include...

Attachment to the monarchy is low

- 63% of Canadians believe it's time to reconsider Canada's ties to the monarchy now that Charles III is king. This is an increase of seven points compared to March 2023 (56%).
- Only 14% of Canadians feel attached to the monarchy, and this number has not changed significantly since the passing of Queen Elizabeth II. About 36% of Canadians have the same level of interest in the monarchy as before, while 37% have no interest at all.





Key highlights (2 of 2)

- Half of Canadians (51%) believe that the monarchy in Canada is outdated and does not have a place in the 21st century. On the other hand, 33% believe that it is an important part of our history, and we should preserve this heritage.
- 52% of Canadians think that the British monarchy remains a positive symbol for Canada, while nearly the same proportion (48%) think that it has become a negative symbol for Canada.



REPORT

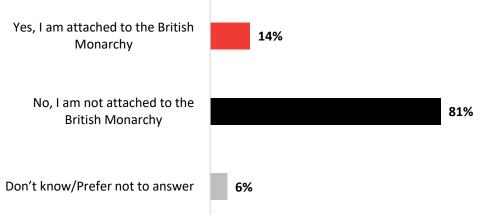
Detailed Results





Attachment to the Monarchy

Q1. Would you say that you are personally attached to the British monarchy?



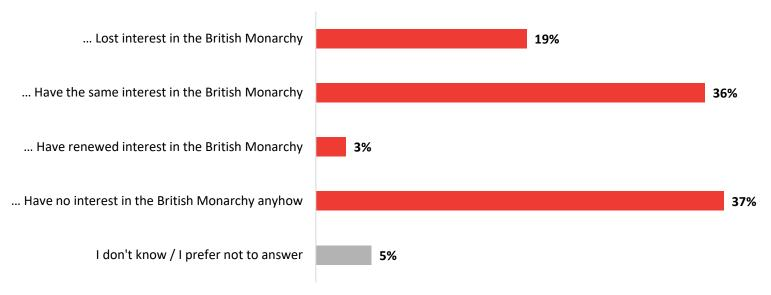
	Total Canada	ATL	QC	ON	MB/SK	АВ	ВС	18-34	35-54	55+	Male	Female	Total March 13th, 2023	Gap
Weighted n=	1,526	103	352	591	98	170	212	407	491	628	744	782	1,544	
Unweighted n=	1,526	101	410	613	126	126	150	384	530	612	730	796	1,544	
Yes, I am attached to the British Monarchy	14%	21%	8%	16%	10%	12%	15%	10%	12%	17%	11%	15%	13%	+1
No, I am not attached to the British Monarchy	81%	77%	87%	79%	84%	83%	74%	82%	81%	81%	84%	78%	81%	-
Don't know/Prefer not to answer	6%	2%	5%	5%	6%	5%	11%	8%	7%	3%	5%	6%	6%	-





Interest in the British Monarchy (1/2)

Q2. Since the passing of Queen Elizabeth II in September of 2022, would you say you have ...







Interest in the British Monarchy (2/2)

Q2. Since the passing of Queen Elizabeth II in September of 2022, would you say you have ...

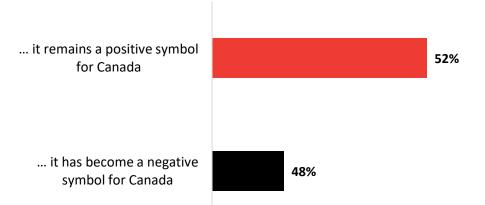
Base: All respondents

	Total Canada	ATL	QC	ON	MB/SK	АВ	ВС	18-34	35-54	55+
Weighted n=	1,526	103	352	591	98	170	212	407	491	628
Unweighted n=	1,526	101	410	613	126	126	150	384	530	612
Lost interest in the British Monarchy	19%	28%	17%	21%	17%	25%	11%	18%	14%	24%
Have the same interest in the British Monarchy	36%	36%	35%	37%	30%	33%	36%	27%	36%	41%
Have renewed interest in the British Monarchy	3%	2%	2%	3%	1%	2%	4%	5%	2%	2%
Have no interest in the British Monarchy anyhow	37%	32%	38%	35%	46%	36%	43%	43%	41%	31%
I don't know/I prefer not to answer	5%	1%	7%	4%	6%	4%	6%	7%	7 %	2%



Symbol of the Monarchy

Q3. Which of the following statements best represents what you personally think about the British monarchy?



	Total Canada	ATL	QC	ON	мв/ѕк	АВ	ВС	18-34	35-54	55+	Total March 15th, 2021	Gap
Weighted n=	1,526	103	352	591	98	170	212	407	491	628	1,512	
Unweighted n=	1,526	101	410	613	126	126	150	384	530	612	1,512	
it remains a positive symbol for Canada	52%	62%	38%	56%	51%	59%	54%	55%	53%	50%	48%	+4
it has become a negative symbol for Canada	48%	38%	62%	44%	49%	41%	46%	45%	47%	50%	52%	-4



Total

Place of the Monarchy in Canada

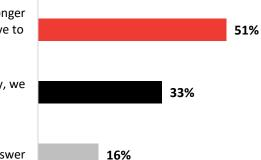
Q4. Which of the following statements best represents what you personally think about the place of the British monarchy in Canada:

Base: All respondents (n=1,526)

... the monarchy is out of date and no longer has its place in the 21st century, we have to get rid of it

... the monarchy is part of our history, we must preserve this heritage

...I don't know/prefer not to answer

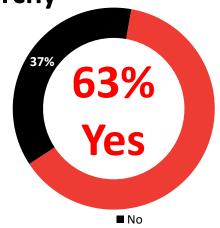


	Total Canada	ATL	QC	ON	MB/SK	АВ	ВС	18-34	35-54	55+	Male	Female	March 15th, 2021	Gap
Weighted n=	1,526	103	352	591	98	170	212	407	491	628	744	782	1,512	
Unweighted n=	1,526	101	410	613	126	126	150	384	530	612	730	796	1,512	
the monarchy is out of date and no longer has its place in the 21st century, we have to get rid of it	51%	46%	69%	46%	47%	43%	44%	51%	50%	51%	56%	45%	53%	-2
the monarchy is part of our history, we must preserve this heritage	33%	38%	21%	39%	31%	37%	35%	27%	33%	38%	32%	35%	33%	-
I don't know/prefer not to answer	16%	16%	10%	16%	22%	20%	22%	22%	17%	12 %	12%	20%	15%	+1



Reconsidering Canada's Ties with the Monarchy

Q5. Do you think that is it time for Canada to reconsider its ties to the British Monarchy, now that Charles III is King?



	Total Canada	ATL	QC	ON	MB/SK	АВ	ВС	18-34	35-54	55+	Male	Female	Total March 13th, 2023	Gap
Weighted n=	1,526	103	352	591	98	170	212	407	491	628	744	782	1,544	
Unweighted n=	1,526	101	410	613	126	126	150	384	530	612	730	796	1,544	
Yes	63%	62%	78 %	59%	58%	61%	55%	63%	64%	63%	65%	61%	56%	+7
No	37%	38%	22%	41%	42%	39%	45%	37%	36%	37%	35%	39%	44%	-7

REPORT

Detailed Methodology





Weighted and Unweighted Sample (1/2)

The table below presents the Canadian geographic distribution of respondents before weighting.

	Unweighted	Weighted
Province	1,526	1,526
British Columbia	150	212
Alberta	126	170
Manitoba/Saskatchewan	126	98
Ontario	613	591
Quebec	410	352
Atlantic	101	103



Weighted and Unweighted Sample (2/2)

The following tables present the demographic distribution of respondents according to gender, age and language (mother tongue) for Canada.

The table below presents the Canadian geographic distribution of respondents before weighting.

	Unweighted	Weighted
Gender	1,526	1,526
Male	730	744
Female	796	782
Age	1,526	1,526
18 to 34	384	407
35 to 54	530	491
55+	612	628
Language (Mother tongue)	1,526	1,526
English	945	1,014
French	361	301
Other	219	210

Our Services

- Leger
 Marketing research and polling
- Customer Experience (CX)
 Strategic and operational customer experience consulting services
- Leger Analytics (LEA)
 Data modelling and analysis
- Leger Opinion (LEO)
 Panel management
- Leger Communities
 Online community management
- Leger Digital
 Digital strategy and user experience
- International Research
 Worldwide Independent Network (WIN)

600 EMPLOYEES

185 CONSULTANTS





8 OFFICES

MONTREAL | QUEBEC CITY | TORONTO | WINNIPEG EDMONTON | CALGARY | VANCOUVER | NEW YORK



Our Commitments to Quality



Leger is a member of the <u>Canadian Research Insights Council (CRIC)</u>, the industry association for the market/survey/insights research industry.



Leger is a member of <u>ESOMAR</u> (European Society for Opinion and Market Research), the global association of opinion polls and marketing research professionals. As such, Leger is committed to applying the <u>international ICC/ESOMAR</u> code of Market, Opinion and Social Research and Data Analytics.

Leger is also a member of the <u>Insights Association</u>, the American Association of Marketing Research Analytics.



Leger is a sponsor of <u>CAIP Canada</u>, Canada's professional body for Certified Analytics and Insights Professionals who uphold CRIC's marketing research and public opinion research standards. CAIP Canada is globally endorsed by ESOMAR and the MRII/University of Georgia.

